

DrugWipe® S

Saliva Drug Screener

Alcohol Countermeasure Systems is the exclusive distributor of DrugWipe in the USA

Available through:



Alcohol Countermeasure Systems

5776 Hoffner Avenue, Suite 303 Orlando, FL 32822 USA

1 877 227 7112

acs-corp.com drugwipeusa.com

ACS, ALCOHOL COUNTERMEASURE SYSTEMS and the "Molly" are trademarks of Alcohol Countermeasure Systems (International) Inc. and are used under license.

DrugWipe and WipeAlyser are a trademark of Securetec Detektions-Systeme AG and used under licence.



20190429



Reliable, hygienic drug detection in minutes

Saliva drug test

DrugWipe S is a robust test developed for roadside testing. The test cassette is designed for a safe transport and hygienic handling.

How does it work?

The test starts as soon as you break the integrated glass and release the liquid. The liquid helps the drug particles that are bound to the antibodies on the test strip migrate to the test line. A sequence of red lines appear on the read out window, depending on the results.



What drugs do they detect?

	5S	6S 602 G	6S 603 G
Cannabis	x	x	х
Amphetamines	x	x	х
Methamphetamines	x	x	х
Cocaine	x	x	х
Opiates	x	x	х
Ketamine		x	
Benzodiazepines			х

DrugWipe S advantages

- Test is guick and easy to administer
- Analysis and results in 3 to 8 minutes
- Certainty in detection of consumption

DrugWipe S provides accurate results with distinctive red test lines that appear even for slight traces of drugs. High specificity and reliability (over 95%) as confirmed by laboratory studies.

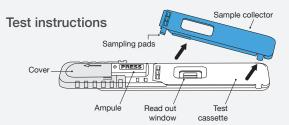
Quality control

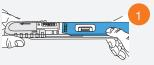
DrugWipe S contains a quality control line (CL) that authenticates functionality, all control lines must turn red after the test to ensure validity.

WipeAlyser® portable analysis device



WipeAlyser is easily controlled with the integrated touch display. Entries can be made with either a finger or the supplied stylus. You will be guided through the device operation step by step. Once the prepared test cartridge is inserted into the device, analysis and reliable results are provided in seconds and read electronically.





Slide the cover in the direction of the arrow until the word PRESS is entirely visible.



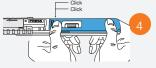
Without touching the sampling pads,

remove the blue sample collector from the white test cassette.

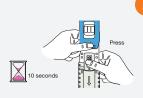


Ask the subject to circle the inside of their mouth with their tongue 3 times. Then use the sample collector to wipe saliva from the tongue or the inside of the cheek.



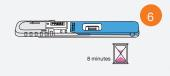


Snap the sample collector back onto the test cassette, a click sound will be audible.



Hold the test cassette vertically, with the ampoule at the bottom (arrow pointing down). With your thumb, press hard on the word PRESS until the ampoule breaks.

Continue to hold for 10 seconds.



Put the test cassette on a leveled surface, leave undisturbed for 8 minutes, then read the results.